## **Mounting Extensions**

The L series extensions are used for gripping on various levels using the same installation plate. These extensions are adjustable to different heights.

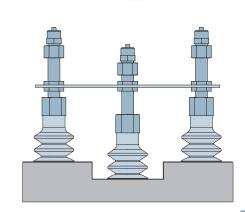
This system is especially useful for 2.5 bellows type suction cups, as height adjustment is made easier by the deflection of the suction cup.

Spring systems should be chosen, instead, for flat suction cups with low deflection.



Threaded rod and nut Brass

Screwed vacuum fitting Nickel-plated brass



Characteristics											
Models	<b>A</b> (1)			В	C	h	4	Ød	ØL	D	P
G1/8"-M	22	42	52	25	19	3	14	6	G1/8"-M	-	-
G1/4"-M	19	49	69	29	24	4	19	9	G1/4"-M	-	-
G3/8"-F	19	49	69	20.5	19.5	4	23	-	G3/8"-F	19	22
G3/8"-M	19	49	69	20.5	19.5	4	23	10	G3/8"-M	-	-

(1) Other lengths available on request for a minimum quantity of 10 pieces.

## G1/4"-M - G1/8"-M

Straight

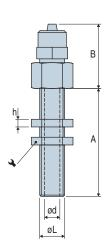
Elbow

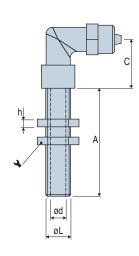
G3/8"-F

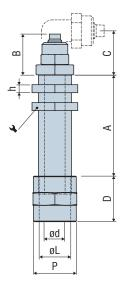
Straight or elbow 6x8 or 8x10

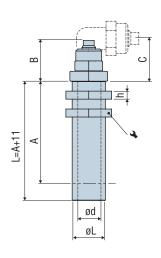
G3/8"-M

Straight or elbow 6x8 or 8x10









Please specify the part:  Model + Thread + Adjustable stroke + Fitting + Suction cup fitting e.g.: L1449C68F										
1: Model	: Model 2: Thread		3: Adjustable	e stroke	4: Fittings		5: Suction cup fitting G3/8" version			
L	18	G1/8"	22 - 42 - 52	G1/8"	D46	Straight 4 x 6	F	Female		
	14	G1/4"	40 40 00	G1/4"	D68	Straight 6 x 8	М	Male		
	38	G3/8"	19 - 49 - 69	G3/8"	C46	Elbow 4 x 6				
					C68	Elbow 6 x 8				
					N	Without fitting				
					D810	Straight 8 x 10				
					C810	Elbow 8 x 10				

Note: All dimensions are in mm

G3/8" extensions are compatible with C Series high performance suction pads (see page 2/59) and CTC Series (see page 2/63).

